

INEBRIA || Lübeck, Germany || 26 September, 2019

Reducing disease burden with alcohol brief interventions in Columbia, Mexico and Peru: first results from a modelling study

J. Manthey, A. Solovei, P. Anderson, E.J. Llopis, J. Rehm

TU Dresden, Germany jakob.manthey@tu-dresden.de

Background

- Brief Interventions (BI): Measurement of alcohol use and subsequent advice
- BI effective means to reduce alcohol consumption among hazardous drinkers
- Meta analysis by Kaner et al. (2007):
 - Weekly reduction of -38 (-54;-23) gram pure alcohol consumption
- Increasing coverage of BI estimated to reduce alcohol-attributable disease burden

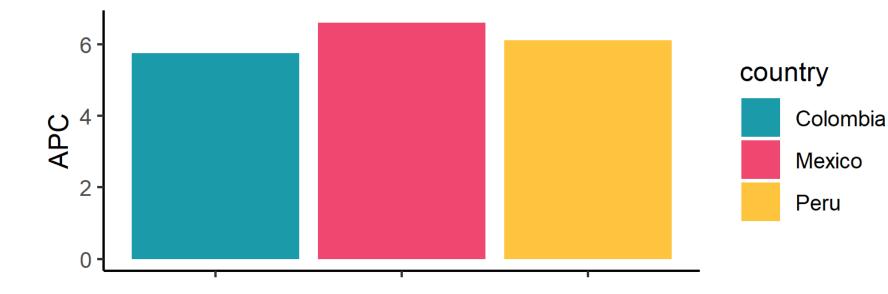
•	0	EC	D,	20)1	5:
---	---	----	----	----	----	----

		Pan	Panel A. Canada				
Brief interventions	**			DALYs			
Tax increase	**		Life	e years			
Drink-drive restrictions	**						
Opening hours regulation							
Treatment of dependence	**						
Advertising regulation	ns **						
Minimum price	*						
Worksite interventions	**						
School-based programmes	ns **						
	0 25	000	50 000	75 000	100 000		

Background

Alcohol per capita consumption (APC)

- WHO: APC most reliable indicator for alcohol consumption in a given country
- Key to international monitoring of Sustainable Development Goals
- Main determinant of alcohol-attributable harm estimations
- Based on sales and taxation statistics



What is the potential of BI implementation in three Latin American countries?

By how much can APC be reduced?

How many deaths and DALYs can be avoided?

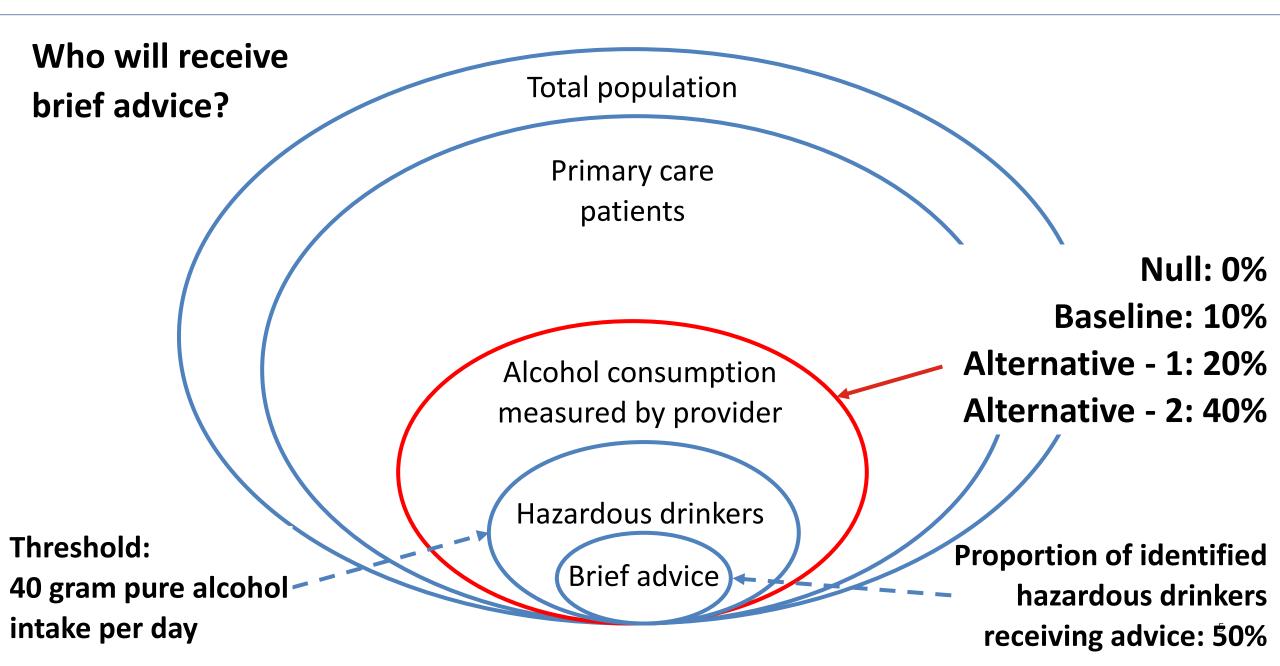
Reduction in APC

- 1. Draw random (gamma distributed) sample of 10,000 drinkers based on APC
- 2. Apply effects of BI on subsample of drinkers (based on probability of BI)
- 3. Recalculate APC from sample of drinkers after BI application \rightarrow reduced APC

➤<u>Assumptions:</u>

- > BI already implemented to a certain degree (Baseline)
- ➢ Effect size of BI as determined by Kaner et al., 2007

Methods



Impact on disease burden

Estimating alcohol-attributable mortality/DALYs via alcohol-attributable fraction (AAF)

- ➢ for 25 disease groups
- > Under 4 scenarios (Null, Baseline, Alternative 1, Alternative 2)

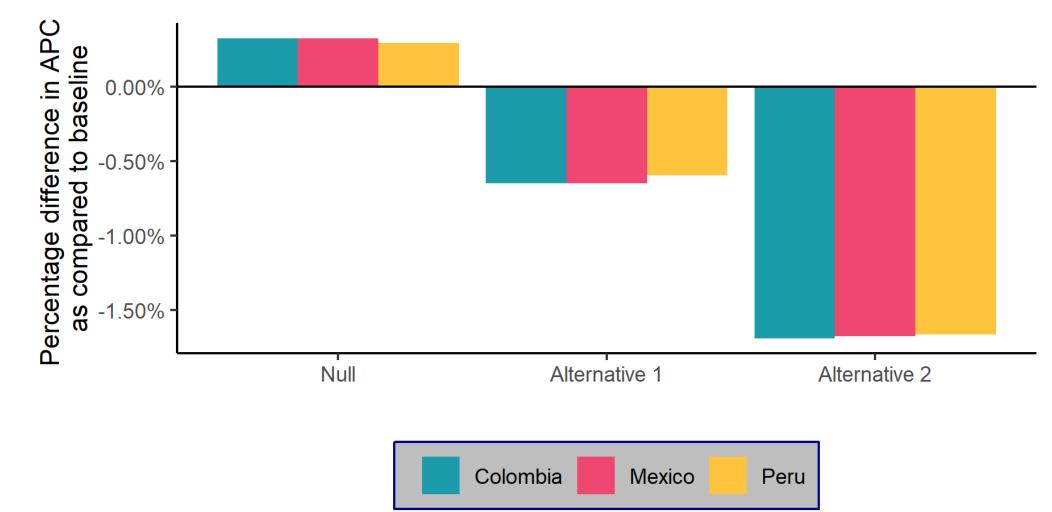
Data sources and methods

- 1. APC = WHO and forecasts (Manthey et al., 2019)
- 2. Mortality/DALYs envelope = Global Burden of Disease Study (2018)
- 3. Burden estimation using InterMAHP (Sherk et al., 2019)
- 4. Estimations done for 2017



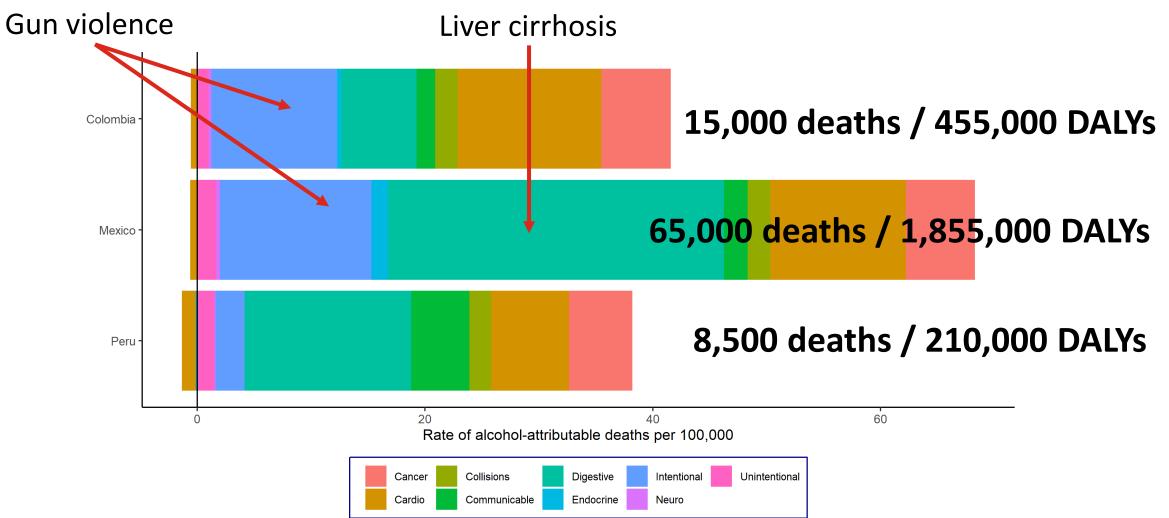
Results

Impact on APC – as compared to Baseline scenario:



Results

Baseline: alcohol-attributable disease burden in 2017



Results



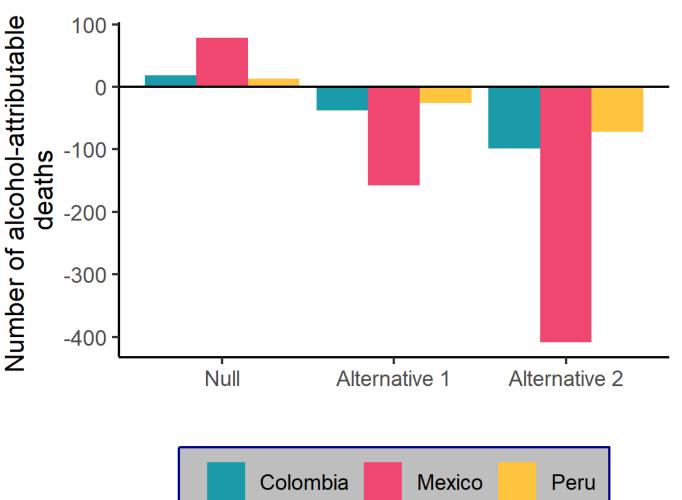
Compared to Baseline:

► Null: + 1.2% deaths

≻ Alternative 1: -0.2% deaths

≻Alternative 2: -0.7% deaths

Doubling the screening rate:
220 deaths / 6700 DALYs avoided
At 40% screening rate:
580 deaths / 17,500 DALYs avoided



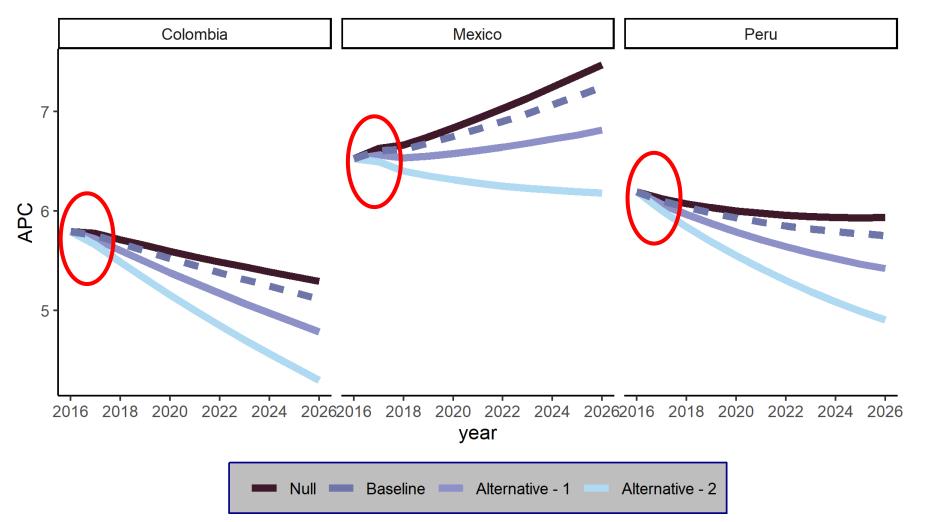
Improving the model

- Replace assumptions with data collected in course of study
- >Include other interventions (referral to treatment for AUD/Depression)
- Extend model from 1-year to 10-year model
- → Need to project APC impact
- → Need to project health impact
 - cause-specific forecasting of mortality and morbidity (hospitalizations)

Outlook

Extension of the model

Preliminary findings of 10-year model on APC change



What do we expect?

- → Determining *cumulative* effects of BI implementation
- → What is required to reverse trends (e.g. Mexico)?
- Providing the basis for economic evaluation, i.e. Return-of-Investment analyses

Many thanks!

References

- Kaner, E. F., Beyer, F., Dickinson, H. O., Pienaar, E., Campbell, F., Schlesinger, C., . . . Burnand, B. (2007). Effectiveness of brief alcohol interventions in primary care populations. *Cochrane Database Syst Rev*(2), CD004148.
- OECD. (2015). *Tackling Harmful Alcohol Use*. In F. Sassi (Ed.), *Economics and Public Health Policy*.
- Manthey, J., Shield, K. D., Rylett, M., Hasan, O. S. M., Probst, C., & Rehm, J. (2019). Alcohol exposure between 1990 and 2017 and forecasts until 2030: A global modelling study. *The Lancet*, 393(10190), 2493-2502.
- Sherk, A. (2019). The International Model of Alcohol Harms and Policies. Retrieved from <u>https://www.uvic.ca/research/centres/cisur/projects/intermahp/index.php</u>